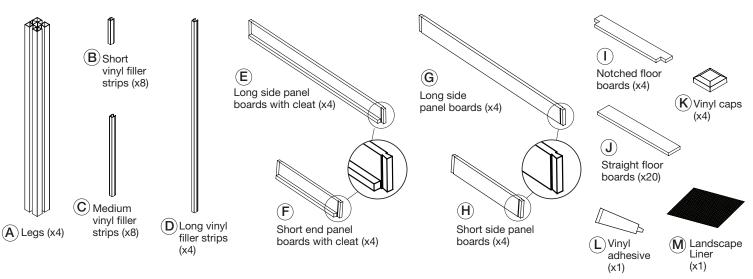


# HAVEN 2x4 ELEVATED GARDEN PLANTER WITH VINYL LEGS AND SHELF – ASSEMBLY INSTRUCTIONS

ACTUAL SIZE: 45-1/2 in. L x 24 in. W x 31-3/4 in. H

#### **PARTS LIST**



#### **RECOMMENDED ITEMS:**

- Work gloves

- Rubber mallet

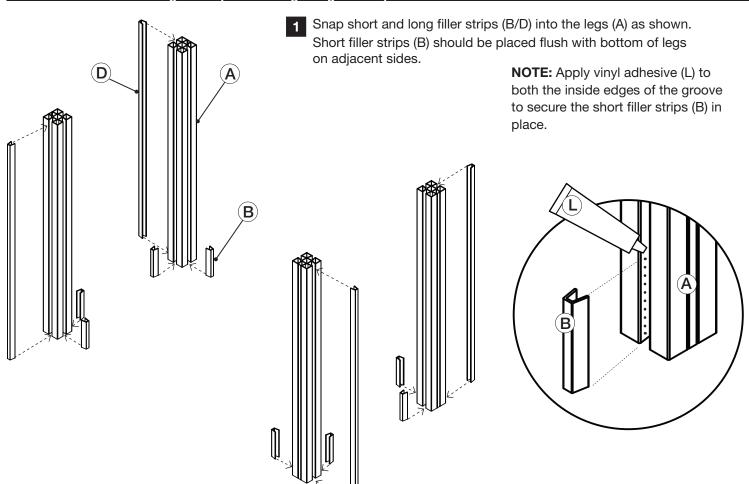
**QUESTIONS?** Contact our customer service department

Phone: (844) 529-5882

View our assembly video here:

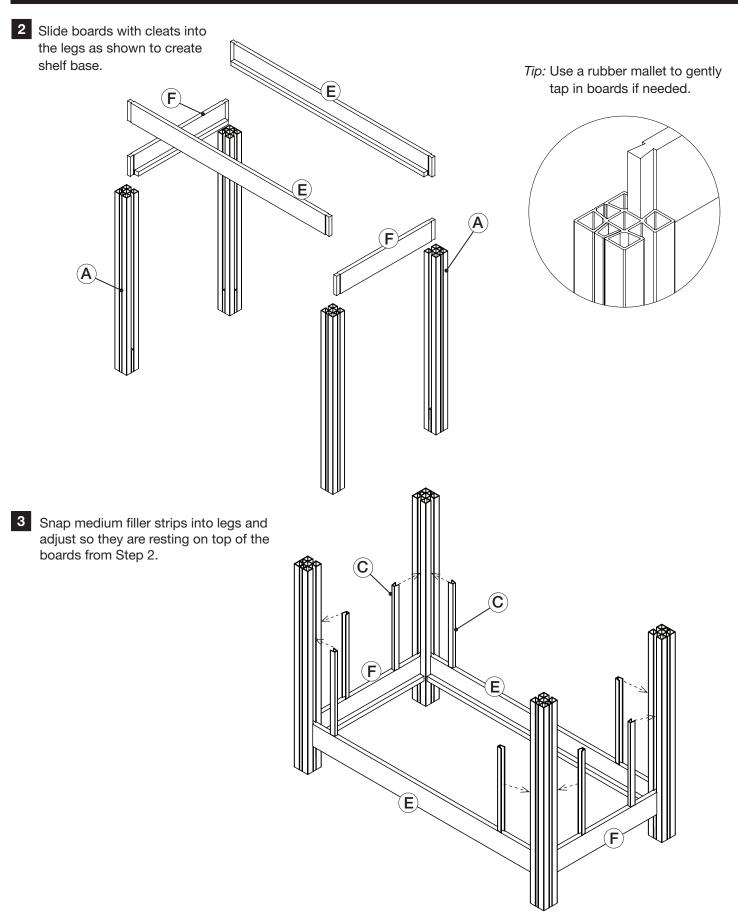


### ASSEMBLY - Read through all steps before beginning assembly.



# HAVEN 2x4 ELEVATED GARDEN PLANTER WITH VINYL LEGS AND SHELF ASSEMBLY INSTRUCTIONS

# ASSEMBLY – continued

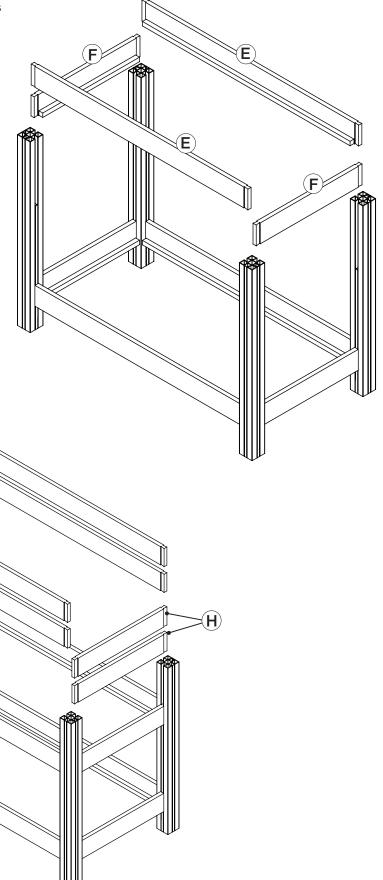


# HAVEN 2x4 ELEVATED GARDEN PLANTER WITH VINYL LEGS AND SHELF ASSEMBLY INSTRUCTIONS

# ASSEMBLY - continued

5 Slide side and end boards into legs as shown.

4 Slide remaining boards with cleats into legs as shown to create planter bed base.



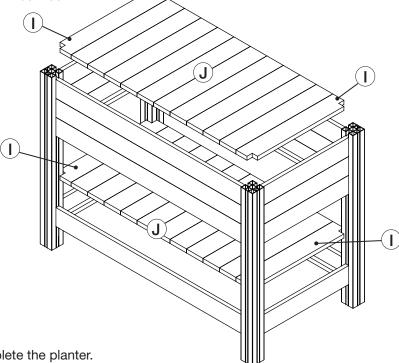
### HAVEN 2x4 ELEVATED GARDEN PLANTER WITH VINYL LEGS AND SHELF **ASSEMBLY INSTRUCTIONS**

#### ASSEMBLY - continued

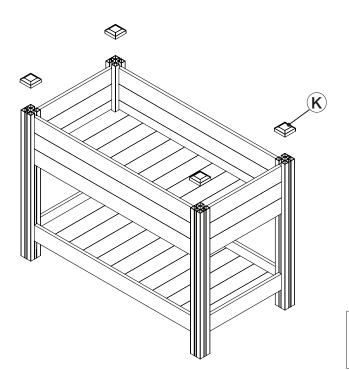
6 Place bottom boards on cleats to create the planter bed floor and shelf.

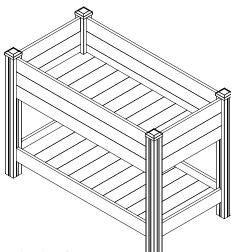
Note: Boards will have small gaps in between

them to allow for drainage.



Slide post caps onto legs to complete the planter.





- Place planter on a level surface.
- Lay down landscape liner (M) prior to filling with soil.
- When adding soil, place it evenly across the bed.
- You'll need approximately 5-1/2 cubic feet of soil to fill the planter.
- It is recommended to wait 24 hours to allow the adhesive to fully dry before adding soil.

THE DIAGRAMS AND INSTRUCTIONS IN THIS BROCHURE ARE FOR ILLUSTRATION PURPOSES ONLY AND ARE NOT MEANT TO REPLACE A LICENSED PROFESSIONAL. ANY CONSTRUCTION OR USE OF THE PRODUCT MUST BE IN ACCORDANCE WITH ALL LOCAL ZONING AND/OR BUILDING CODES. THE CONSUMER ASSUMES ALL RISKS AND LIABILITY ASSOCIATED WITH THE CONSTRUCTION OR USE OF THIS PRODUCT. THE CONSUMER OR CONTRACTOR SHOULD TAKE ALL NECESSARY STEPS TO ENSURE THE SAFETY OF EVERYONE INVOLVED IN THE PROJECT, INCLUDING, BUT NOT LIMITED TO, WEARING THE APPROPRIATE SAFETY EQUIPMENT. EXCEPT AS CONTAINED IN THE WRITTEN LIMITED WARRANTY, THE WARRANTOR DOES NOT PROVIDE ANY OTHER WARRANTY, EITHER EXPRESS OR IMPLIED, AND SHALL NOT BE LIABLE FOR ANY DAMAGES, INCLUDING CONSEQUENTIAL DAMAGES.

TIPS: